IntraPHASE 50

Graphite Filled Phase Change Thermal Material

50°C/122°F Phase-Change Temperature

IntraPhase 50 is a graphite filled phase-change thermal interface material offering high performance heat transfer packaged with a clean drop-in-place assembly solution. IntraPhase 50 offers low thermal impedance within a range of pressure requirements which makes it an ideal solution for a range of power devices including power modules, transistors, diodes and microprocessors.

IntraPhase 50 not only achieves efficient thermal transfer through its unique filled coating formulation, however, by phase-changing during normal device operating temperatures while maintaining a uniform bond line thickness thus driving out the air and adjusting for any surface imperfections or flatness concerns that may exist across a small or large interface footprint.

IntraPhase 50 is readily available in multiple material thicknesses targeted towards specific device/cooling application requirements (aluminum substrate and coating thickness adjustments).

- High Performance Thermal Transfer
- Low Thermal Impedance
- Solutions for many types of surfaces
- Excellent replacement for thermal greases
- Rolls, Sheets, Die Cuts

- Thixotropic / Prevents Compound Run-Out
- Multiple Standard Material Constructions
- Cost Effective "Drop in Place" Solution / Reworkable
- Fully Customizable—centered around specific requirements



Typical Device Applications

- Power Modules (IGBT) •
- LED Dioc
- Power Semiconductor
- Heat Sink/Case Sink

- Power Electronics
- Transistors
- Micronrocessor
- RF Components
- Large Surface Area Transfer

IntraPhase 50 Thermal Compound Properties

*	Phase Change Temp5	0°C / 122°F
	See IntraPhase 60 for higher phase-change	je temp

- * Volumetric Expansion......15%
- Thermal Impedance...see page 4 for details on specific material construction performance (ASTM D5470)

Standard IntraPhase 50 Coating Thickness

*	F03	0.00025" (0.006mm) per side
*	F05	0.0005" (0.013mm) per side
*	F06	0.00065" (0.017mm) per side
*	F13	0.00125" (0.032mm) per side
Contact us for custom IntraPhase 50 coating thickness options		

Standard Aluminum Substrate Thickness

*	AL1	0.001" (0.025mm)
*	AL2	0.002" (0.051mm)
*	AL3	0.003" (0.076mm)
*	AL5	0.005" (0.127mm)
*	AL10	0.010" (0.254mm)

Standard aluminum type is 1145 (O) soft temper Custom aluminum types as well as copper substrate options available.

IntraPhase Delivery Formats / Typical Lead Times

*	Log rolls	.3 to 10 business days
*	Sheets	.3 to 10 business days
*	Die cut individuals	10 to 15 business days
*	Multiple die cuts per card	.10 to 15 business days
*	Die cut continuous reels	.15 to 20 business days
Lase	r cutting available for tight dimension	nal tolerance requirements

Stocking and blanket order program options available for qualified customers. For more information, please contact us at 1-888-201-5546 or e-mail info@timtelthermal.com

IntraPhase 50 Pre-Apply Attachment Options

- * LT05 = low tack pressure sensitive (repositionable)
- * HT1 / HT2 = high tack pressure sensitive (permanent)
- * ZE2 = high tack silver filled pressure sensitive
- Discrete PSA placement or 100% backed options
 See page 2 for detailed pre-apply attachment options and configurations

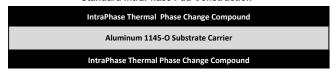
Other Information

- * Manufactured to ISO 9001:2008 Standards
- * RoHs Compliant / Halogen Free Compliant

What is IntraPhase 50?

IntraPhase 50 is a graphite filled solvent free thermal interface material that is designed to provide efficient thermal transfer by providing precision phase-change and a uniform bond line thickness across a device/component mounting interface. The ability to manufacture IntraPhase 50 in a variety of phase-change thicknesses, aluminum substrate thicknesses as well as within rolls, sheets and pre-form die-cuts allows us to meet a wide range of requirements within multiple industries. IntraPhase's inherent flexibility from manufacturing to installation makes it an ideal solution for applications ranging from low volume (even prototypes) and/or high volume environments. IntraPhase is manufactured to superior quality guidelines set forth by our ISO 9001:2008 Quality Standards and offers a quick turnkey solution from design to production.

Standard IntraPhase Pad Construction



See page 2 for detailed material construction options and material codes

Superior Alternative to Thermal Grease

IntraPhase 50 is designed as a pre-formed thermally conductive "drop in place" pad that offers excellent thermal transfer characteristics not only through design of the compound formulation itself, however, through its uniform pad thickness in X, Y, Z dimensions as well. From an installation perspective, thermal greases are difficult to dispense as well as provide inadequate coverage and a uniform thickness across the interface most often leaving trapped air leading to poor thermal transfer. Not to mention the thermal grease clean up required in unwanted areas afterwards.



Since IntraPhase 50 is manufactured with a specific thickness and die cut pattern, it can be placed instantly and immediately ready for component mounting. Due to it's thixotropic formulation design, compound is held within the interface with no worries of run-out into unwanted areas during installation or device/component operation. Upon initial phase-change of the IntraPhase 50 compound, IntraPhase begins it's wetting out process allowing it to fill in any microscopic surface imperfections or uneven surface conditions across the interface as well a drive out any trapped air leading to increased thermal transfer performance keeping the device/component cool and reliable.

IntraPhase 50 pre-formed pads are shipped in clean sizable packs or continuous die cut reels instantly ready for cost effective installation and reliable thermal performance.

IntraPHASE 50

Graphite Filled Phase Change Thermal Material

50°C/122°F Phase-Change Temperature

Thinner vs. Thicker

IntraPhase 50 is manufactured in a range of compound coating thicknesses as well as aluminum substrate thicknesses in order to meet various surface flatness conditions, overall interface size and/or nominal gap filling requirements. It is typically recommended that for larger surface area conditions with surface finishes exceeding 64 microns and/or flatness conditions exceeding 0.002" or more, thicker compound coating thicknesses should be considered to allow the IntraPhase 50 compound to adjust for these features during initial phase change. Filling a nominal gap requirement with smooth interface surfaces can typically be accomplished with thicker substrate options.

heat sink heat transfer power device filling in surface imperfections

Driving Out the Air

A primary advantage of utilizing the IntraPhase 50 phase-change system is the ability to drive out air from within the interface during initial device cycling causing phase change and surface wetting of the thermal compound coating. Note: during initial phase-change, it is recommended to re-check your torque settings if device utilizes a screw mounting system. Applying additional torque during initial phase change will thin the material bond line slightly leading to improved thermal performance.

Standard IntraPhase 50 Material Constructions

IntraPhase 50 is manufactured standard within a range of phase-change coating thicknesses as well as aluminum 1145-O (soft) aluminum substrate thicknesses allowing us to target standard and custom device / mounting application requirements. Below is a table of standard IntraPhase 50 material constructions to choose from.

Standard IntraPhase	0.001"/0.025mm	0.002" / 0.051mm	0.003" / 0.076mm	0.005" / 0.127mm AL 1145	0.010" / 0.254mm
Material Constructions	Aluminum 1145-0	Aluminum 1145-0	Aluminum 1145-0	Aluminum 1145-0	Aluminum 1145-0
F03 (0.00025" / 0.006mm) compound per side		AL2-F03 * 0.0025" / 0.064mm	AL3-F03 0.0035" / 0.089mm	F03 coating is a nominal which a streak type	0 0
F05 (0.0005" / 0.013mm)	AL1-F05	AL2-F05 *	AL3-F05	AL5-F05	AL10-F05
compound per side	0.002" / 0.051mm	0.003" / 0.076mm	0.004" / 0.100mm	0.006" / 0.152mm	0.011" / 0.279mm
F06 (0.00065" / 0.017mm)	AL1-F06	AL2-F06 *	AL3-F06	AL5-F06	AL10-F06
compound per side	0.0023" / 0.058mm	0.0033" / 0.084mm	0.0043" / 0.109mm	0.0063" / 0.160mm	0.0113" / 0.287mm
F13 (0.00125" / 0.032mm) compound per side	AL1-F13 0.0035" / 0.089mm	AL2-F13* 0.0045" / 0.114mm	AL3-F13 0.0055" / 0.139mm		s and thicknesses available hase constructions available

^{*} Popular IntraPhase Material Constructions

IntraPhase 50 Standard and Custom Material Constructions

See IntraFilm for free standing film versions (no substrate)

Standard Double Coated Construction

IntraPhase Compound (side 1)

Aluminum Substrate

IntraPhase Compound (side 2)

Single Side Coated

IntraPhase Compound (side 1)

Aluminum Substrate

Bare foil one side
Ideal for rework when no compound residue on one surface is desired

Discrete Coating Placement

IntraPhase Compound (side 1)

Aluminum Substrate

IntraPhase Compound (side 2)

IntraPhase 50 Pre-Apply Attachment Options (100% surface backed)

Note: the introduction of an additional tacking layer to 100% one side of IntraPhase will impact the overall thermal performance of the material.

Low Tack Repositionable (LT05)

IntraPhase Compound (side 1)

Aluminum Substrate

0.5 Mil Acrylic Microsphere Pressure Sensitive

High Tack Permanent (HT1 or HT2)

IntraPhase Compound (side 1)

Aluminum Substrate

1 Mil or 2 Mil Acrylic Pressure Sensitive

High Tack Permanent Silver Filled (ZE2)

IntraPhase Compound (side 1)

Aluminum Substrate

2 Mil Silver Filled Acrylic Pressure Sensitive

IntraPhase 50 Pre-Apply Attachment Options (Discrete PSA Placement)

Note: Discrete placement designed for applying PSA outside of primary thermal via so thermal performance will not be impacted.

Discrete PSA Placement on Compound

IntraPhase Compound (side 1)

Aluminum Substrate

IntraPhase Compound (side 2)

PSA PSA

Discrete PSA Placement on Uncoated Side

IntraPhase Compound (side 1)

Aluminum Substrate

PSA

LT05. HT1. HT2 or ZE2 options with discrete placement on bare aluminum

Discrete PSA with Discrete Coating Placement

IntraPhase Compound (side 1)			
	Aluminum Substrate		
PSA	IntraPhase (side 2)	PSA	

LT05, HT1, HT2 or ZE2 options with discrete placement on bare aluminum

HT1, HT2 or ZE2 options only with discrete placement on compound

50°C/122°F Phase-Change Temperature



IntraPhase 50 Physical Properties / Form Characteristics

Characteristic	IntraPhase 50	
Base Formulation (Compound)	Proprietary	
Phase Change Temperature	50°C / 122°F	
Viscosity @ Phase Change	Thixotropic	
Overall Thickness Tolerance	Target Thickness +/- 10% (typical)	
IntraPhase 50 Color	Black	
Separator Liner / Color	Paper / White	
Available Formats	Master Rolls / Slit Rolls / Die Cuts (piece or reels)	
Maximum Master Roll Width	11.500" (29.2cm) or 17.500" (44.5cm)	
Standard Master Roll Lengths	25ft / 50ft / 100ft / 250ft / 500ft	
Custom Roll Lengths and Widths Available	Yes (customer defined)	
Standard Sheet Sizes	12.0" x 24.0" (30.5cm x 61.0cm) or 18" x 24" (45.7cm x 61.0cm)	
Custom Sheet Lengths and Widths Available	Yes (customer defined)	
TIMTEL Die Cutting Capabilities	Steel Rule Die / Flexible Die / Rotary Die / Laser Cutting	
Typical TIMTEL Die Cut Delivery Formats	Individuals, Multiples on a card, or Continuous Reel	
Typical TIMTEL Die Cut Dimensional Tolerance	0.005" (0.13mm) to 0.010" (0.25mm) (determined at design review)	

Thermal Outgassing (IntraPhase Compound Only)	Result	
Total Mass Loss, % TML	0.138	
Collectible Volatile, Condensable Matter, % CVC	0.130	
Water Vapor Gain, % WVR	0.021	

Note: Thermal outgassing test performed per ASTM E595-93 using thermal compound formulation only. Due to no outgassing, IntraPhase 50 is suitable for aerospace application.

IntraPhase 50 Storage & Shelf Life	Result
Storage Condition and Temperature	Cool Dry Location at or below 95°F / 35°C
Shelf Life	Indefinite if stored per storage conditions above
Transit Methods / Conditions	Due to the temperature sensitive design of our thermal materials, it is recommended to ship air freight during warmer months to prevent phase-change of thermal compound during long ground transit conditions within elevated temperature environments (May through September)

Formulation Revisions (post testing of IntraPhase 50 by customer)

Due to the flexibility of technology and capability, not always does our standard IntraPhase 50 formulation or form factors 100% optimize a unique application requirement. This is why at TIMTEL, we can provide our customers with minor to major formulation adjustments to fit better within the scope a specific customer defined requirement/ characteristic. This is accomplished through base compound modification and/or filler particle type, size or structure. These options are available to customers that have tested the standard formulations and can offer feedback from this testing so it can be used as a baseline for further modification/development.

Application Re-Work / Clean Up

Reworking your application with IntraPhase 50 is simple. Simply detach your device from its heat sink or case sink and remove the pad. Depending on the amount of Intra-Phase compound left on your application surface, introduction of new IntraPhase 50 material may be required when re-assembling. IntraPhase compound residue on the application surface can be cleaned up using mineral spirits solvent or isopropyl alcohol and a cloth towel. Other clean up methods include slightly heating the compound and gently wiping away softened unwanted adhesive. For best results, make sure all application surfaces are clean and free of debris before applying the IntraPhase Pad.

Flexibility Across Markets and Application Requirements

Due to IntraPhase 50's unique formulation and form factor capability allows it to be a viable candidate within various market and application types where a high performing thermally conductive material is required. IntraPhase 50 is available in a variety of delivery formats including master rolls, slit rolls, die cut individuals or die cuts on a continuous reel

IntraPHASE 50

50°C/122°F Phase-Change Temperature

Thermal Performance Testing and Characteristics

Below is thermal impedance data based upon ASTM D5470, Standard Test Method for Thermal Transmission Properties of Thermally Conductive Electrical Insulation Materials

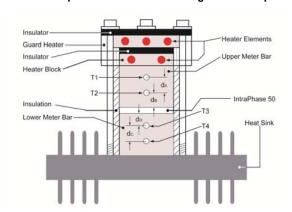
What is thermal impedance and why do we measure it?

Thermal impedance allows us to consistently measure the thermal transfer ability of a thermally conductive interface material taking into account a device's power density, interface area as well as bond line thickness (thermal material thickness). By measuring the temperature at 2 points (shown right) in both the upper and lower metering bars, the temperature of the interface surfaces can be determined and thus the thermal impedance can be calculated due to the temperature differential of these 2 surfaces measured in °C-in²/watt (°C-cm²/watt)

For more information on the full test procedure, please contact us at 1-888-201-5546 or send an e-mail to info@timtelthermal.com

Below are thermal impedance values for common versions of IntraPhase 50 materials. For thermal impedance values for a standard material construction listed on this data sheet but not presented below, please contact us toll free at 1 -888-201-5546 or e-mail info@timtelthermal.com

General Test Setup / Overview for Measuring Thermal Impedance



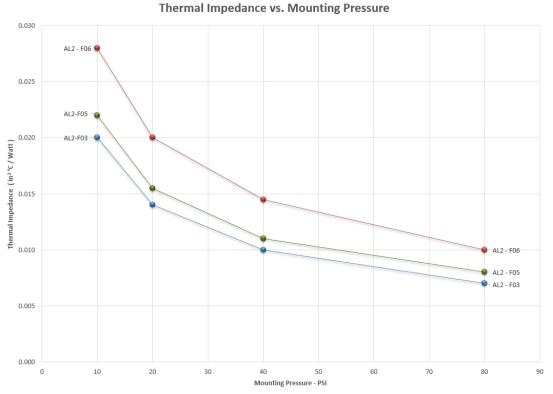
 T_A = T2 - d_B/d_A (T1 - T2) = Temperature of upper meter bar surface in contact with Intra-Phase 50 Pad

 $T_{\rm B}$ = T3 + $d_{\rm D}$ / $d_{\rm C}$ (T3 - T4) = Temperature of lower meter bar surface in contact with Intra-Phase 50 Pad

Thermal Impedance is calculated as follows: (T_A - T_B) x Area / Power Applied = ⁰C-in²/watt

Туре	@ 10 PSI	@ 20 PSI	@ 40 PSI	@ 80 PSI
AL2-F03	0.020 °C-in² / Watt	0.014 °C-in² / Watt	0.010 °C-in² / Watt	0.007 °C-in² / Watt
AL2-F05	0.022 °C-in² / Watt	0.015 °C-in²/ Watt	0.011 °C-in² / Watt	0.008 °C-in² / Watt
AL2-F06	0.028 °C-in² / Watt	0.020 °C-in ² / Watt	0.014 °C-in² / Watt	0.010 °C-in² / Watt

Note: Thermal Impedance Testing is available upon request for customers who require IntraPhase 50 material constructions not listed above, custom constructions, revised substrates or PSA pre-tacking options within pressure ranges of 10 PSI to 80 PSI



IntraPhase 50 Samples

Thermal material evaluation is always critical when designing in a new material or developing a new product. Sheet samples of IntraPhase 50 are available for preliminary testing to determine the optimal IntraPhase 50 thickness as well as overall material construction best suited within the scope of your application requirements.

Want to test samples per your required die cut part? Our razor plotter sampling machine allows us to provide customers IntraPhase 50 material already cut to their required outline for testing. Plotter formed samples provide our customers the ability to test not only the IntraPhase material itself, but their required outline as well without incurring the expense of production tooling.

Contact TIMTEL to request sample sheets or plotter formed samples for testing.